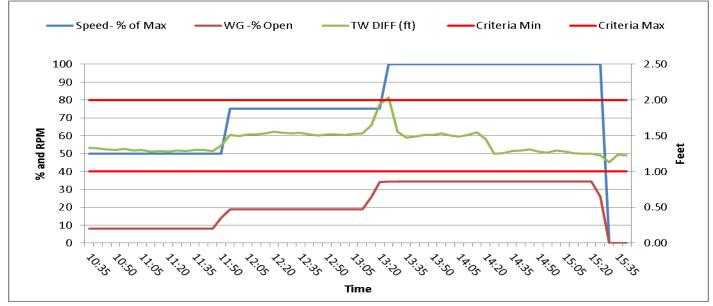
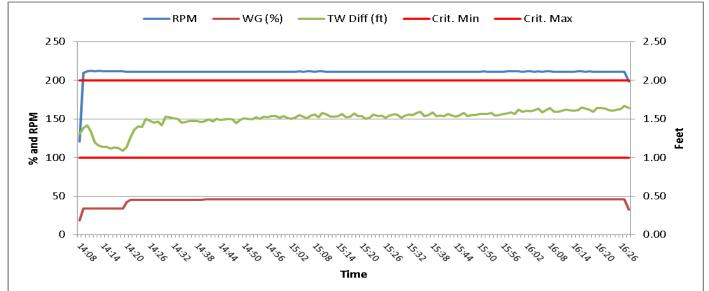
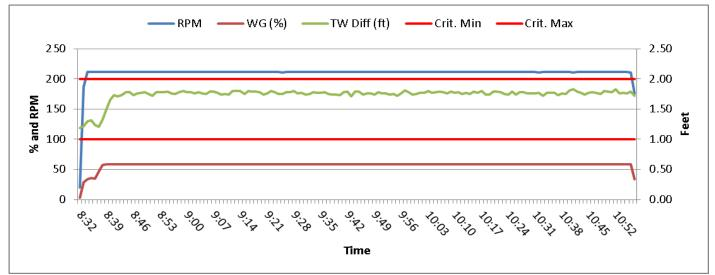
Commissioning Results Speed test results for 2/9/17.

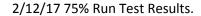


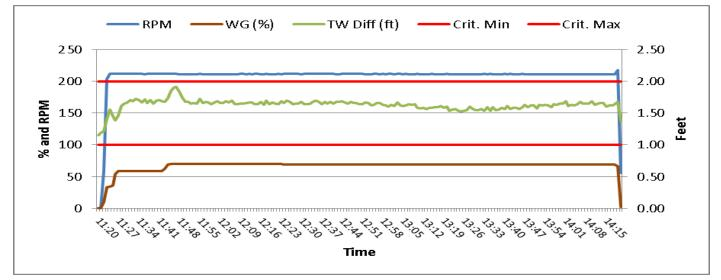
2/11/17 – 25% Run Test Results

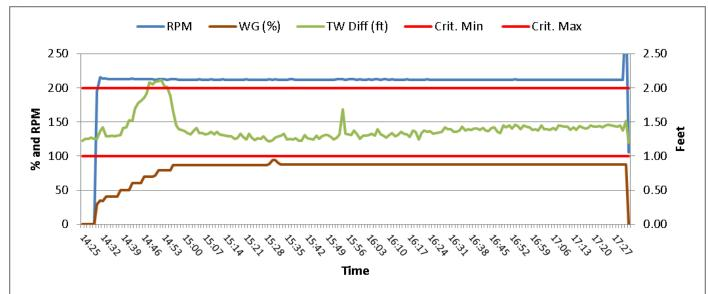


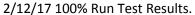




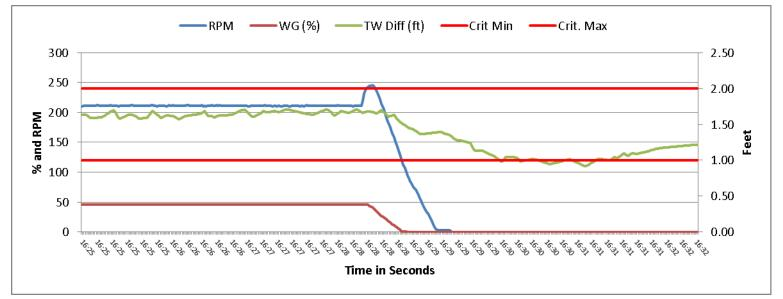


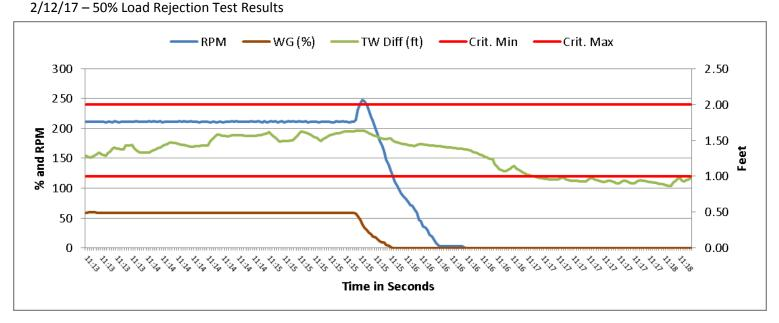












– RPM —— WG (%) —— TW Diff (ft) – —Crit. Min ——Crit. Max 300 2.50 2 50 2.00 200 % and RPM 1.50Feet 150 1.00 100 0.50 50 0.00 0 12:16 12:13 € 1×.16 18.11 18:18 18:22 18:22 14.13 18:16 12:11 12:13 14:11 18.78 12.19 12.13 12:10 14.14.16 **Time in Seconds**

2/12/17 75% Load Rejection Test Results

